Truflo® — TKP Series In-Line Paddle Wheel Flow Meter Sensor



Flow | Total | Pulse | RS485



truflo®



Industry's Longest Lasting Paddle Wheel Flow Meter

Truflo® — TKP Series

In-Line Paddle Wheel Flow Meter Sensor



- No Programming | Quick Installation
- Industry's Highest Accuracy: ±0.5%
- Lifetime Warranty*





- **⊘** Flow | Total
- Revolutionary ShearPro® Paddle Wheel Design
- Low Pressure Drop
- NEMA 4X | IP 66 Protection
- Password Protected Security
- ✓ True Union Design ½ 2"
- ✓ Flange Connection 3" 4"

Engineered for accuracy, ruggedness and longevity

The Truflo® TKP Series digital in-line flow meter sensors are easy to install with exceptional guaranteed long-life performance. They are highly repeatable, extremely rugged sensors that offer outstanding value and require no scheduled maintenance.

The TKP Series has a process-ready output signal with a wide dynamic flow range of 0.3 to 33 ft/s | 0.1 to 10 m/s. The sensor measures liquid flow rates in full pipes.

TKP Series flow meters are offered in a variety of materials and are available from ½" - 4" pipe sizes. The many material choices, including PVC, PP, PVDF and 316 SS make this model highly adaptable and chemically resistant to many corrosive liquid process applications.

The TKP Series flow meter bodies (PVC, PP, PVDF) are true-union designed up to 2" just as any true-union ball valve is designed. 3" - 4" versions are flanged. They come completely pre-programmed with a bright LCD Display that rotates 360°.

* The Truflo® TKP Series also comes equipped with a lifetime warranty on the paddle wheel assembly.



Truflo® — TKP Series

In-Line Paddle Wheel Flow Meter Sensor



New ShearPro® Design

- Contoured Flow Profile
- 78% Less Drag than Old Flat Paddle Design[‡]

‡Ref: NASA "Shape Effects on Drag"



Tefzel® Paddle Wheel

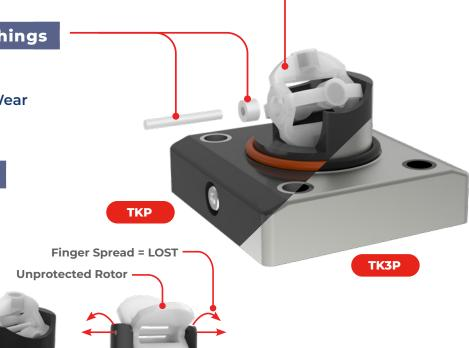
Superior Chemical And Wear Resistance vs PVDF

Zirconium Ceramic Rotor | Bushings

- Up to 15x the Wear Resistance vs.
 Regular Ceramic
- Integral Rotor Bushings Reduce Wear and Fatigue Stress

ShearPro® Through-Pin Design

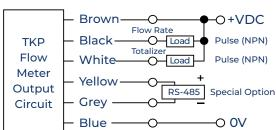
- Eliminates Finger Spread
- No Lost Paddles
- Increased Temp. Rating
- **⊘** 360° Housing Protects Rotor



Snear vs. Competitor 'A'

Wiring Diagram

TKP - Flow Rate + Flow Totalizer + NPN Pulse Diagram



Brown	10 - 30 VDC (+)	Yellow	(+) RS-485 (OPT)
Blue	OV (-)	Grey	(-) RS-4851 OPT RS485 is a Special Order Item
White	Totalizer Pulse Output NPN	Black	Flow Rate Pulse Output (NPN)

Yellow & Grey with RS485 (Only) Black Wire can be Changed for Flow Total Limit Output or Unit Volume Pulse Output

Truflo® — TKP Series In-Line Paddle Wheel Flow Meter Sensor



Specifications

Operating Range	0.3 to 33 ft/s	0.1 to 10 m/s			
Pipe Size Range	1/4" to 4" DN08 to DN100				
Linearity	±0.5% of F.S @ 25°C 77°F				
Repeatability	±0.5% of F.S @ 25°C 77°F				
Wetted Materials					
Sensor Body	PVC (Dark) PP (Pigmented) PVDF (Natural) 316SS			
O-Rings	FKM EPDM* FFKM*				
Rotor Pin Bushings	Zirconium Ceramic ZrO2				
Paddle Rotor	ETFE Tefzel®				
Electrical					
Frequency	49 Hz per m/s nominal	15 Hz per ft/s nominal			
Supply Voltage	9 to 30 VDC ±10% regulated				
Supply Current	<1.5 mA @ 3.3 to 6 VDC	<20 mA @ 6 to 24 VDC			
Max. Temperature/Pressu	re Rating - Standard and Integral Sensor	Non-Shock			
PVC	180 psi @ 68°F 40 psi @ 140°F	12.5 bar @ 20°C 2.7 bar @ 60°C			
PP	180 psi @ 68°F 40 psi @ 190°F	12.5 bar @ 20°C 2.7 bar @ 88°C			
PVDF	200 psi @ 68°F 40 psi @ 240°F	14 bar @ 20°C 2.7 bar @ 115°C			
316 SS	Consult Factory				
Operating Temperature					
PVC	32°F to 140°F	0°C to 60°C			
PP	-4°F to 190°F	-20°C to 88°C			
PVDF	-40°F to 240°F	-40°C to 115°C			
316 SS	-40°F to 300°F	-40°C to 149°C			
Outputs					
TKP Series	NPN Pulse RS485 Outputs				
Standards and Approvals					
CE FCC RoHS Compliant					

See Temperature and Pressure Graphs for more information

*Optional

K-Factors for TK Series

Size	LPM	GPM		
1/4"	547	2079		
3/8"	300	1140		
1/2"	127.6	484.9		
3/4"	81.8	310.8		
7"	55.1	209.4		
1½"	18.8	71.4		
2"	10.2	38.8		
3"	4.7	18		
4"	2.1	8		
▲ K-Factor is Pre-Programmed				

Min/Max Flow Rates

Pipe Size (O.D.)		LPM GPM	LPM GPM
Pipe Size	₹ (O.D.)	0.3m/s min.	10m/s max.
DN08	(1/4")	0.04 0.16	12 3
DN10	(3/8")	1.0 3.8	50 13
DN15	(1/2")	3.5 1.0	120 32
DN20	(3/4")	5.0 1.5	170 45
DN25	(1")	9.0 2.5	300 79
DN40	(1½")	25.0 6.5	850 225
DN50	(2")	40.0 10.5	1350 357
DN65	(2½")	60.0 16.0	1850 357
DN80	(3")	90.0 24.0	2800 739
DN100	(4")	125.0 33.0	4350 1149

24-0202 © Icon Process Controls Ltd.

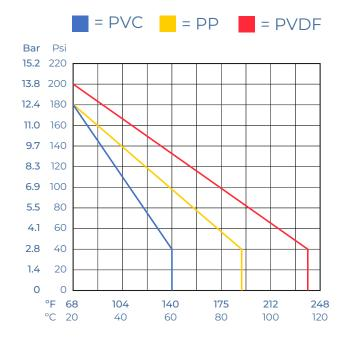
Truflo® — TKP Series In-Line Paddle Wheel Flow Meter Sensor



Temperature | Pressure Graphs | Non-Shock

Note: The Pressure/Temperature graphs are specifically for the Truflo® Flow Merer Sensors.

During system design the specifications of all components must be considered.



PVDF

NPT

NPT

NPT

NPT

NPT

Model Selection

PVC					
Size	End Connections	Part Number			
1/2"	Sch 80 Soc	TKP-15-P			
3/411	Sch 80 Soc	TKP-20-P			
1"	Sch 80 Soc	TKP-25-P			
1 1/2"	Sch 80 Soc	TKP-40-P			
2"	Sch 80 Soc	TKP-50-P			
3"	Flanged	TKP-80-P			
4"	Flanged	TKP-100-P			

Add	<u>]st</u>	Suffix	(end	connectio	n):

- -T ► NPT End Connectors (on PVC)
- -B ▶ Butt Fused End Connections for PP or PVDF

316 SS

Part Number

TK3P-08-SS

TK3P-10-SS TK3P-15-SS

TK3P-20-SS

TK3P-25-SS TK3P-40-SS

TK3P-50-SS

-F ► Flange ANSI 150lb - Consult Factory

End Connections

NPT

NPT

NPT NPT

NPT

NPT NPT

PP					
Size	End Connections	Part Number			
1/2"	NPT	TKP-15-PP			
3/4"	NPT	TKP-20-PP			
1"	NPT	TKP-25-PP			
1 1/2"	NPT	TKP-40-PP			
2"	NPT	TKP-50-PP			
3"	Flanged	TKP-80-PP			
4 "	Flanged	TKP-100-PP			

Add 2nd Suffix (seals): Add 3rd Suffix (optional output): FKM (std, no suffix required)

-T ► RS485 Communication Output

3/411

1 1/2"

PVC Socket Ends (Std) PP/PVDF NPT Ends (Std)

TKP-15-PF

TKP-20-PF

TKP-25-PF

TKP-40-PF

TKP-50-PF

Add 1st Suffix (end connection): ▶ NPT End Connectors

-K ► FFKM | Kalrez® Seals

-E ► EPDM Seals

- -SE ► Sanitary Consult Factory for Pricing
- -F ► Flange ANSI 150lb Consult Factory

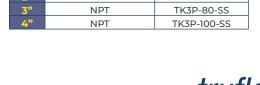
Add 3rd Suffix (optional output):

▶ RS485 Communication Output

Add 2nd Suffix (seals):

FKM (std, no suffix required)

- -E ► EPDM Seals
- -K ► FFKM | Kalrez® Seals





Phone: 905.469.9283 · Sales: sales@iconprocon.com · Support: support@iconprocon.com

5 24-0202 © Icon Process Controls Ltd.